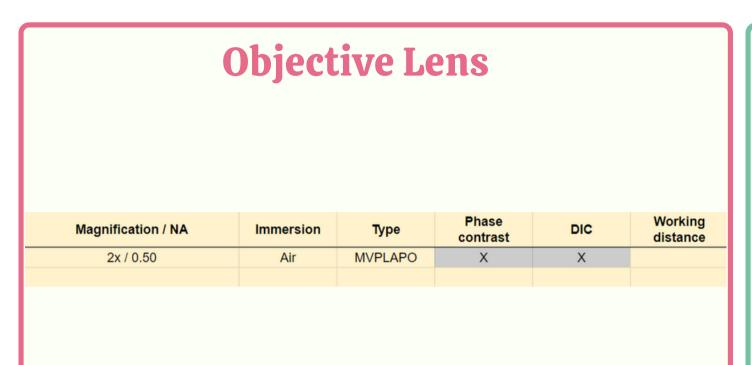
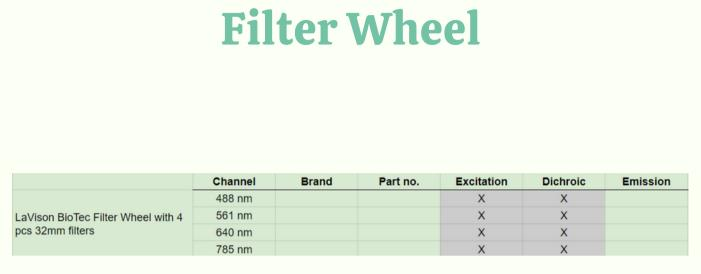

## Ultramicroscope II (Immunos)







Excition source	Lasers	Wavelength	Power	Туре
		488 nm	≥ 85 mW	Continuou
		561 nm	≥ 100 mW	Continuou
		639 nm	≥ 70 mW	Continuo
		785 nm	≥ 75 mW	Continuou
Cameras	Camera	Andor Zyla 4.2 Plus sCMOS camera		
Body	Olympus MVX-10 : Zoom body providing magnification step of 0.63x to 6.3x, with revolving object mount.			
Software	LVBT Imspector software			

## **Functions**

## Lightsheet imaging on large & cleared samples